

Supplementary Materials on Consolidated Interim (1H) Financial Results for the Fiscal Year ending March 2018

(Six months ended Sep. 30, 2017)

November 8, 2017

T-Gaia Corporation /TSE 3738

Disclaimer

This material contains statements about the future performance of T-Gaia Corp., which are based on management's assumptions and beliefs taking information currently available into consideration. Therefore, please be advised that T-Gaia's actual results could differ materially from those described in these forward-looking statements as a result of numerous factors, including general economic conditions in T-Gaia's principal markets as well as other factors detailed from time to time.

Corporate Outline: History



Head Office: Ebisu Neonato 14-18F, 4-1-18, Ebisu, Shibuya-ku, Tokyo

(As of Sep. 30, 2017)

Capital: 3,154 million yen No. of Employees: 4,304

Business (1) Sales & distribution of mobile phones

(2) Brokering of telecommunication services incl. broadband access & optical fibers

(3) Prepaid settlement services, overseas business & others

Major shareholder: Sumitomo Corp. (Voting interest: 41.9%)

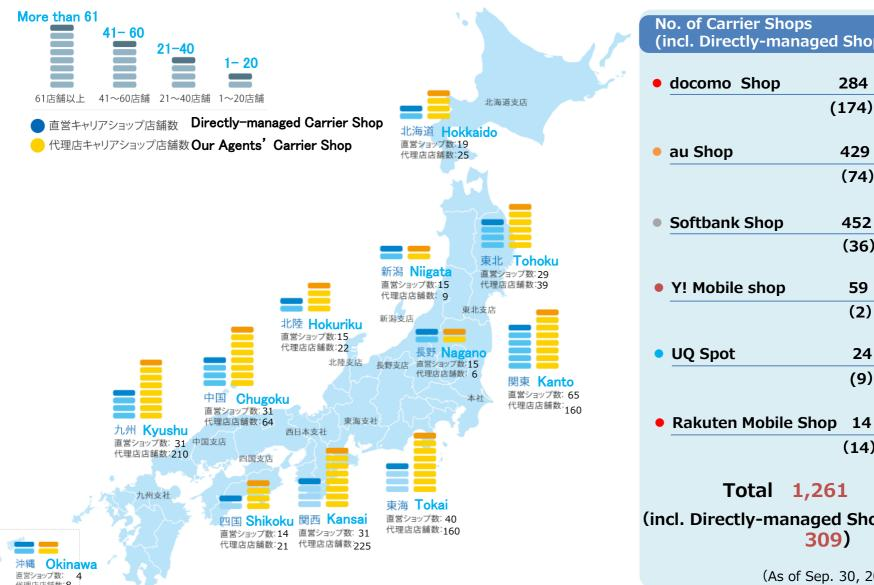
Related companies: Three domestic companies and companies in Singapore

April 2017: Set up Present Management

October 2008: Newly-established T-Gaia Corporation

Merged Calsonic Communication Acquired all outstanding shares of Calsonic Communication		Listed on the First Section of the TSE
Merged Sumisho Telemates Hokkaido & Sumisho Telemates Kyushu Established MS Communications having merged with Sumisho Telemates & MC Telenet Established Sumisho Telemates • Established MC Telenet	1001	■ Listed on the Second Section of TSE ■ Acquired all outstanding shares of JRC Mobitec ■ Changed company name to to Mitsui & Associates Telepark Corp. having merged with Mitsui Electronic Telecommunication Services, Bussan Telecommunication, and Bussan Telecommunication Osaka Established Mitsui ElectronicTelecommunication Services

Diversified Domestic & International Sales Channel



No. of Carrier Shops (incl. Directly-managed Shop)

docomo Shop	284			
	(174)			
• au Shop	429			
	(74)			
Softbank Shop	452			
	(36)			
Y! Mobile shop	59			
	(2)			
• UQ Spot	24			
	(9)			

Total 1,261 (incl. Directly-managed Shop 3091

(As of Sep. 30, 2017)

(14)



Investment in Shops 1

Carrier Shop





Upgrading & Expanding Carrier Shops

Investment in Shops 2

Second-line Brand & MVNO-related Shops

• Opened Sep. 29, 2017



• Opened Sep. 11, 2017



New Store Opening based on New Customer Needs



New Concept Shop

Collaboration Shop







Rakuten Mobile × Smart Labo



National Association of Mobile-phone Distributors

Reliable Carrier Shop Recognition System



No. of certified shops

**As of Sep. 30, 2017

Total No. of certified carrier shops: 5,655 (68%)

< including carrier shops directly managed by T-Gaia : 285 (100%) >

e – Net Caravan

Contribute to educational activity holding seminars so that children can use Internet in safety and with security







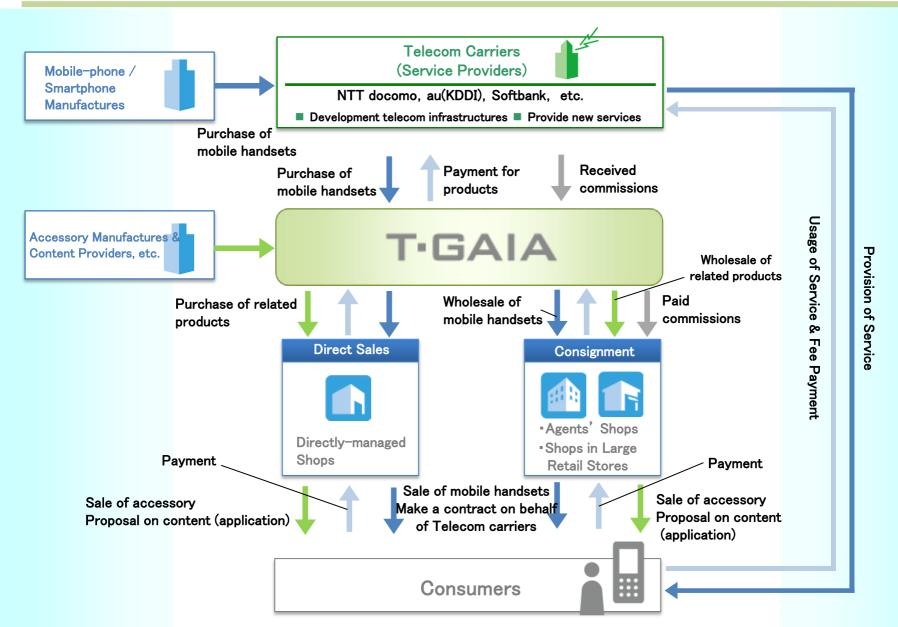
Key Financial Index

Full-year (Unit: Million yen)	2008/3 TP	2009/3 TG	2010/3 TG	2011/3 TG	2012/3 TG	2013/3 TG	2014/3 TG	2015/3 TG	2016/3 TG	2017/3 TG
Net Income	41.9	63.6	81.3	75.5	79.3	65.8	68.3	77.4	94.9	96.9
Shareholders' Equity (Net Assets)	186.1	259.4	310.6	356.4	280.5	281.7	235.9	291.0	358.1	293.6
Return on Equity (ROE)	24.1 %	28.6 %	28.5%	22.7%	28.3%	23.4%	26.4%	29.4%	29.3%	29.7%
Dividend on Equity (DOE)	9.5 %	10.3 %	10.8 %	8.5 %	9.8%	10.1%	10.0%	9.8%	9.1%	9.9
Operating Income to Net Sales	2.0%	2.9%	2.7%	2.4%	2.1%	1.6%	1.8%	2.2%	2.5%	2.6%

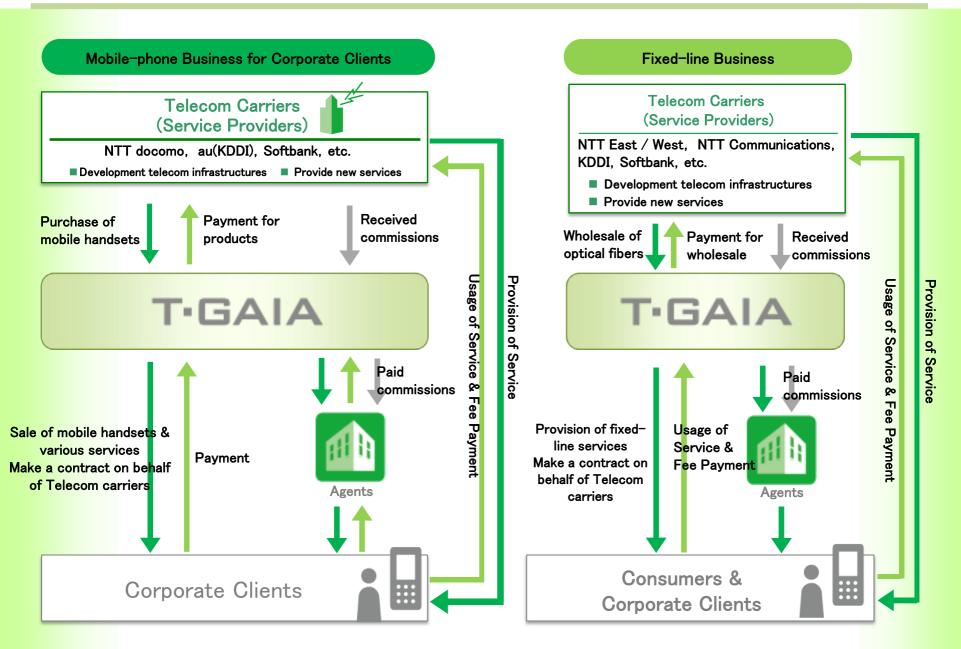
XTP stands for Telepark Corporation and TG stands for T-Gaia Corporation.

[※]Each figure from 2005/3 to 2011/3 has been based on Non-consolidated basis.

Business Model 1: Mobile-phone Business 10



Business Model 2: Enterprise Solution Business11



Business Model 3: Settlement Service Business12

