

Supplementary Materials on Consolidated Financial Results for the FY ended March 2017

(Twelve months ended March 31, 2016)

May 17, 2017

T-Gaia Corporation / TSE 3738

Disclaimer

This material contains statements about the future performance of T-Gaia Corp., which are based on management's assumptions and beliefs taking information currently available into consideration. Therefore, please be advised that T-Gaia's actual results could differ materially from those described in these forward-looking statements as a result of numerous factors, including general economic conditions in T-Gaia's principal markets as well as other factors detailed from time to time.

Corporate Outline



History

Head Office: Ebisu Neonato 14-18F, 4-1-18, Ebisu, Shibuya-ku, Tokyo

(As of March 31, 2017)

TG Offices: Head Office, Four Regional Head Offices and Seven Branch Offices

Capital: 3,154 million yen No. of Employees: 4,142

Business (1) Sales & distribution of mobile phones

- (2) Brokering of telecommunication services incl. broadband access & optical fibers
- (3) Prepaid settlement services, overseas business & others

Major shareholder: Sumitomo Corp. (Voting interest: 41.9%)

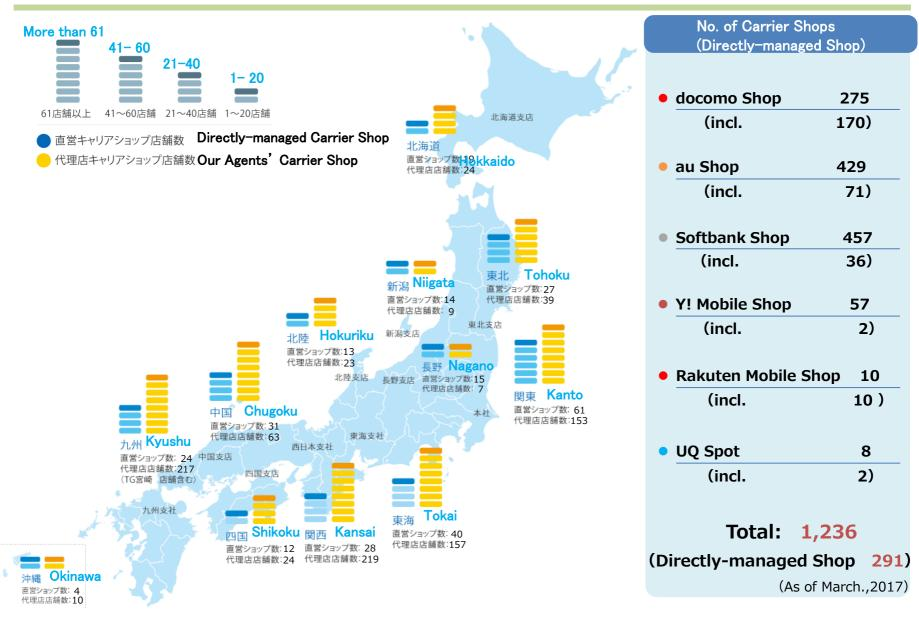
Related companies: Three domestic companies and company in Singapore

June 2015: Set up Present Management

October 2008: Newly-established T-Gaia Corporation

	2008	Merged Telecom Park
Merged Calsonic Communication ● Acquired all outstanding shares of Calsonic Communication ●	2007 2006 2005 2004	(the former name : Telecom Sanyo) Listed on the First Section of the TSE Changed company name to Telepark
Merged Sumisho Telemates Hokkaido & Sumisho Telemates Kyushu Established MS Communications having merged with Sumisho Telemates & MC Telenet Established Sumisho Telemates Established MC Telenet	2003 2001 1995 1994	 Listed on the Second Section of TSE Acquired all outstanding shares of JRC Mobitec Changed company name to to Mitsui & Associates Telepark Corp. having merged with Mitsui Electronic Telecommunication Services, Bussan Telecommunication, and Bussan Telecommunication Osaka
	1992	Established Mitsui Electronic Telecommunication Services

Diversified Domestic & International Sales Channel



Upgrading & Expanding Carrier Shops (1)



Docomo Shop Mishimakannami (Shizuoka Pref.)



One of the largest Docomo Shop in Shizuoka Pref.



Reducing waiting time by setting up eleven counters



Accessory & tablet section with abundant product lineup

Spacious waiting space

Upgrading & Expanding Carrier Shops (2)



au Shop Kita (Kagawa Pref.)



One of the largest au Shop in Shikoku area



Multipurpose space for local events, etc.



Broad space with barrier-free environment



Waiting space

Upgrading & Expanding Carrier Shops (3)



Softbank Shop Koshigaya Chuo & Y!mobile Shop Koshigaya Chuo (in Saitama Pref.)



Parallel establishment of Softbank Shop & Y!mobile Shop



Accessory section with abundant product lineup (Softbank)



Flagship shop having a floor space of 500 square meters (Softbank)



Large-scale kids' space

Products sold in "Smart Labo" shops

Variety of smart-phone cases





Audio goods



(Original cases)

(High-grade leather cases)

(Earphones & Headphones)

Very Popular Character Goods





MVNO-related goods



Products related to Particular Hobbies



(Stationery products)

(Battery chargers)

(Low-price SIM cards & SIM unlock smartphones)

(Selfie Stick)

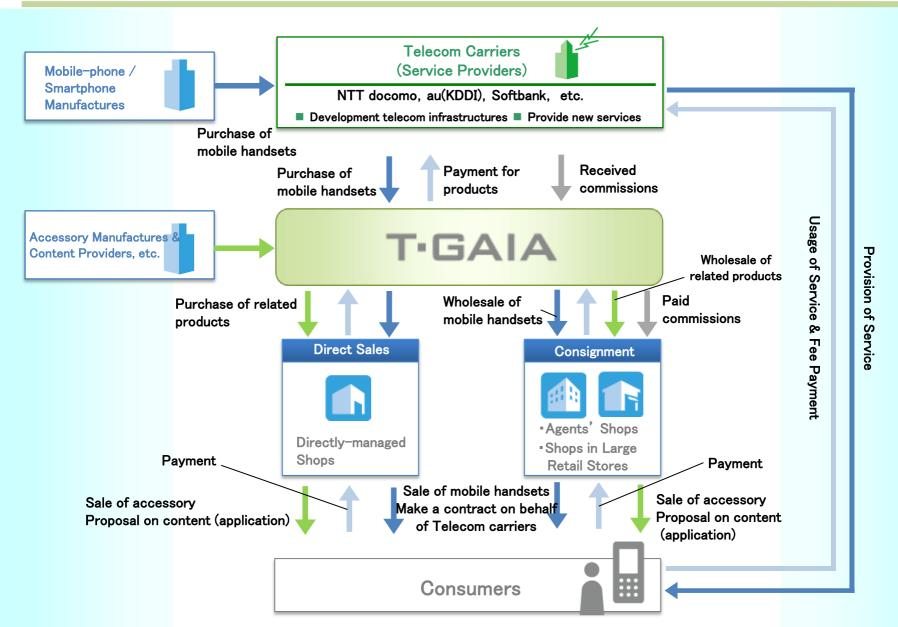
Key Financial Index

Full-year (Unit: Million yen)	2008/3 TP	2009/3 TG	2010/3 TG	2011/3 TG	2012/3 TG	2013/3 TG	2014/3 TG	2015/3 TG	2016/3 TG
Net Income	41.9	63.6	81.3	75.5	79.3	65.8	68.3	77.4	94.9
Shareholders' Equity (Net Assets)	186.1	259.4	310.6	356.4	280.5	281.7	235.9	291.0	358.1
Return on Equity (ROE)	24.1 %	28.6 %	28.5%	22.7%	28.3%	23.4%	26.4%	29.4%	29.3%
Dividend on Equity (DOE)	9.5 %	10.3 %	10.8 %	8.5 %	9.8%	10.1%	10.0%	9.8%	9.1
Operating Income to Net Sales	2.0%	2.9%	2.7%	2.4%	2.1%	1.6%	1.8%	2.2%	2.5%

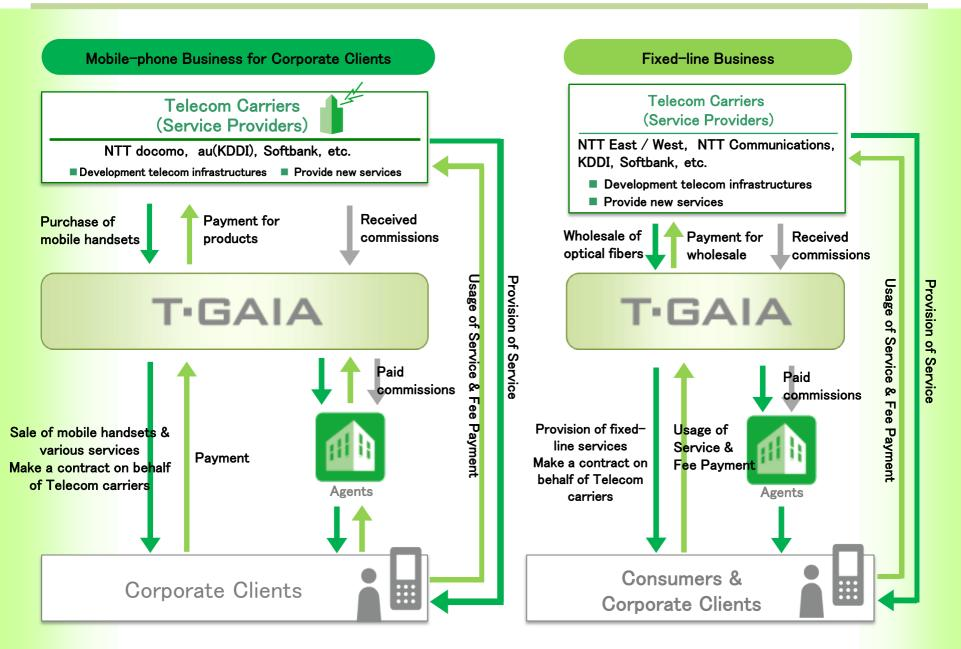
XTP stands for Telepark Corporation and TG stands for T-Gaia Corporation.

[※]Each figure from 2005/3 to 2011/3 has been based on Non-consolidated basis.

Business Model 1: Mobile-phone Business 10



Business Model 2: Enterprise Solution Business11



Business Model 3: Settlement Service Business12

